# **PRODUCT FAMILY DATA SHEET**

# Cree® PLCC2 1 in 1 SMD LED CLM1B-RKW/AKW



## **PRODUCT DESCRIPTION**

CREE 🔶

SMD LEDs is packaged in the industry standard package. These LEDs have high reliability performance and are designed to work under a wide range of environmental conditions. This high reliability feature makes them ideally suited to be used under illumination application conditions.

Its wide viewing angle makes these LEDs ideally suited for channel letter, or general backlighting and illumination applications. The flat top emitting surface makes it easy for these LEDs to mate with light pipes.

## FEATURES

- Size (mm):3.2 x 2.8
- Color and Typical Dominant Wavelength: Red (624nm) Amber (591nm)
- Luminous Intensity (mcd) CLM1B-RKW:(450 - 1120) CLM1B-AKW:(450 - 1120)
- Lead-Free
- RoHS Compliant

#### **APPLICATIONS**

- Channel Letter
- Architectural Lighting

# ABSOLUTE MAXIMUM RATINGS ( $T_A = 25^{\circ}C$ )

Items	Symbol	Absolute Maximum Rating Unit		
		RKW/AKW		
Forward Current	I <sub>F</sub>	50	mA	
Peak Forward Current Note	$\mathrm{I}_{_{\mathrm{FP}}}$	200	mA	
Reverse Voltage	V <sub>R</sub>	5	V	
Power Dissipation	P <sub>D</sub>	130	mW	
Operation Temperature	T <sub>opr</sub>	-40 ~ +100 °C		
Storage Temperature	$T_{stg}$	-40 ~ +100 °C		
Junction Temperature	Tj	110	°C	
Junction/Ambient	R <sub>thja</sub>	450 °C/W		
Junction/Solder Point	R <sub>THJS</sub>	300 °C/W		
Electrostatic Discharge Classification(MIL-STD-883E)	ESD	Class 2		

**Note:** Pulse width  $\leq 0.1$  msec, duty  $\leq 1/10$ .

# **TYPICAL ELECTRICAL & OPTICAL CHARACTERISTICS (T<sub>A</sub> = 25^{\circ}C)**

Characteristics	Color	Symbol	Condition	Unit	Minimum	Typical	Maximum
Forward Voltage	RKW/AKW	V <sub>F</sub>	I <sub>F</sub> = 20 mA	V		2.1	2.6
Reverse Current	RKW/AKW	I <sub>R</sub>	$V_{R} = 5 V$	μΑ			10
Dominant Wavelength	RKW	$\lambda_{D}$	$I_{F} = 20 \text{ mA}$	nm	618	624	630
	AKW	$\lambda_{_{D}}$	$I_{F} = 20 \text{ mA}$	nm	584	591	596
Luminous Intensity	RKW	I <sub>v</sub>	$I_F = 20 \text{ mA}$	mcd	450	650	
Luminous Intensity	AKW	$I_v$	$I_{F} = 20 \text{ mA}$	mcd	450	750	

**Note:** Continuous reverse voltage can cause LED damage.



# **INTENSITY BIN LIMIT (I**<sub>F</sub> = 20 mA)

## Red(CLM1B-RKW)

Bin Code	Min.(mcd)	Max.(mcd)
Ua	450	560
Ub	560	710
Va	710	900
Vb	900	1120

#### Amber (CLM1B-AKW)

Bin Code	Min.(mcd)	Max.(mcd)
Ua	450	560
Ub	560	710
Va	710	900
Vb	900	1120

Tolerance of measurement of luminous intensity is  $\pm 10\%$ .

# COLOR BIN LIMIT ( $I_F = 20 \text{ mA}$ )

#### Red (CLM1B-RKW)

Bin Code	Min.(nm)	Max.(nm)
RA	618	630

## Amber (CLM1B-AKW)

Bin Code	Min.(nm)	Max.(nm)
A2	584	587
A3	587	590
A4	590	593
A5	593	596

Tolerance of measurement of dominant wavelength is  $\pm 1$  nm.

## **ORDER CODE TABLE\***

Color Kit Number		Luminous Intensity (mcd)		Dominant Wavelength			
Color	KIT NUMDER	Min.	Max.	Color Bin	Min.(nm)	Color Bin	Max.(nm)
Red	CLM1B-RKW-CUaVbAA3	450	1120	RA	618	RA	630
Red	CLM1B-RKW-CUbVbAA3	560	1120	RA	618	RA	630

Color Kit Number		Luminous Intensity (mcd)		Dominant Wavelength			
COIOF		Min.	Max.	Color Bin	Min.(nm)	Color Bin	Max.(nm)
Amber	CLM1B-AKW-CUaVb253	450	1120	A2	584	A5	596
Amber	CLM1B-AKW-CUbVb353	560	1120	A3	587	A5	596
Amber	CLM1B-AKW-CVaVb353	710	1120	A3	587	A5	596

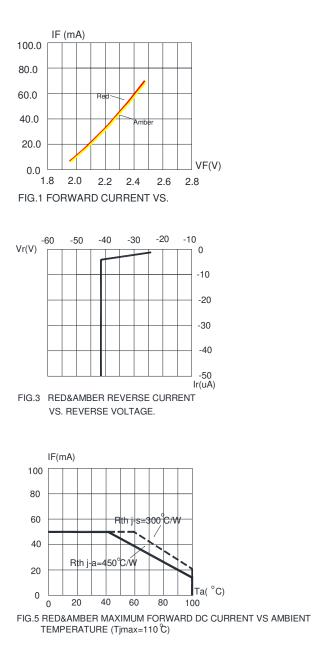
Notes:

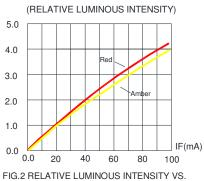
- 1. The above kit numbers represent order codes that include multiple intensity-bin and color-bin codes. Only one intensity-bin code and one color-bin code will be shipped on each bulk. Single intensity-bin code and single color-bin codes will not be orderable.
- 2. Please refer to the "Cree LED Lamp Reliability Test Standards" document <sup>#1</sup> for reliability test conditions.
- 3. Please refer to the "Cree LED Lamp Soldering & Handling" document <sup>#2</sup> for information about how to use this LED product safely.

#1: Refer to http://www.cree.com/led-components/media/documents/LED\_Lamp\_Reliability\_Test\_Standard.pdf #2: Refer to http://www.cree.com/led-components/media/documents/sh-HB.pdf



#### GRAPHS





FORWARD CURRENT



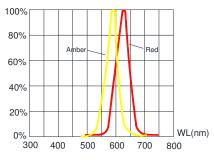
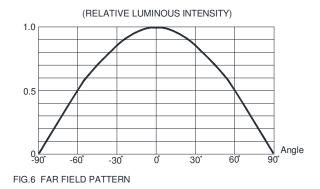


FIG.4 RELATIVE LUMINOUS INTENSITY VS. WAVELENGTH.

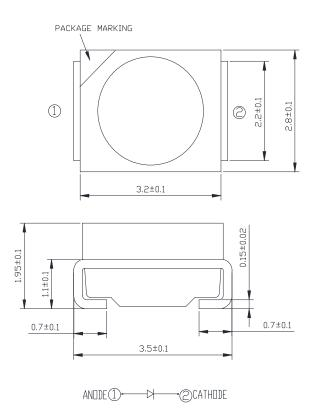


The above data are collected from statistical figures that do not necessarily correspond to the actual parameters of each single LED. Hence, these data will be changed without further notice.



#### **MECHANICAL DIMENSIONS**

All dimensions are in mm.



#### NOTES

#### **RoHS** Compliance

The levels of environmentally sensitive, persistent biologically toxic (PBT), persistent organic pollutants (POP), or otherwise restricted materials in this product are below the maximum concentration values (also referred to as the threshold limits) permitted for such substances, or are used in an exempted application, in accordance with EU Directive 2002/95/ EC on the restriction of the use of certain hazardous substances in electrical and electronic equipment (RoHS), as amended through April 21, 2006.

#### Vision Advisory Claim

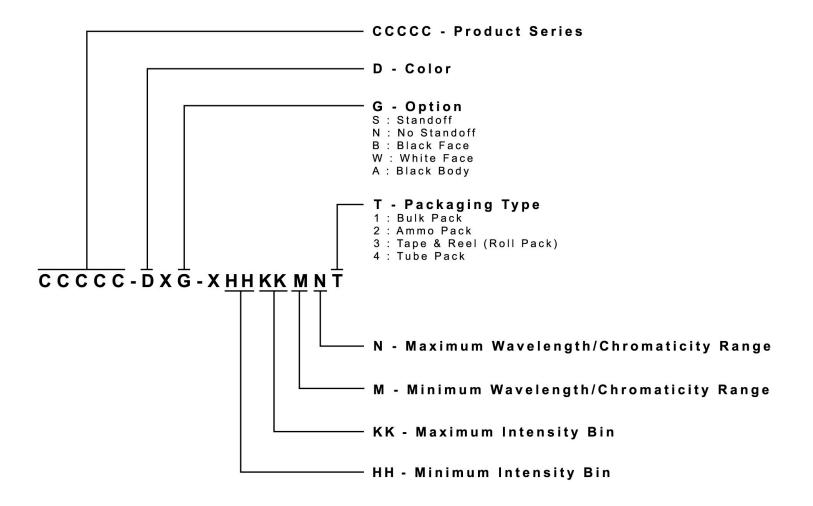
Users should be cautioned not to stare at the light of this LED product. The bright light can damage the eye.



## **KIT NUMBER SYSTEM**

Cree LED lamps are tested and sorted into performance bins. A bin is specified by ranges of color, forward voltage, and brightness. Sorted LEDs are packaged for shipping in various convenient options. Please refer to the "Cree LED Lamp Packaging Standard" document for more information about shipping and packaging options.

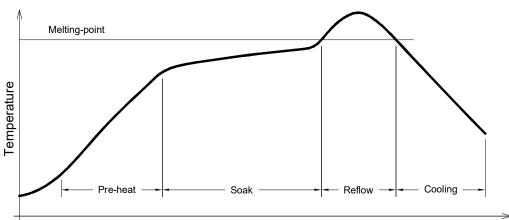
Cree LEDs are sold by order codes in combinations of bins called kits. Order codes are configured in the following manner:





# **REFLOW SOLDERING**

- The CLM1B-RKW/CLM1B-AKW is rated as a MSL 5a product.
- The recommended floor life out of bag is 24hrs.
- The temperature profile is as below.





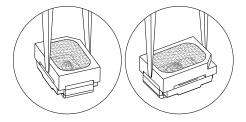
#### Use only with CLM1B-RKW/CLM1B-AKW

Solder
Average ramp-up rate = $4^{\circ}$ C/s max
Preheat temperature = 150°C ~200°C
Preheat time = 120s max
Ramp-down rate = 6°C/s max
Peak temperature = 235°C max
Time within $5^{\circ}$ C of actual Peak Temperature = 10s max
Duration above 217°C is 45s max

Refer to "http://www.cree.com/led-components/media/documents/sh-HB.pdf" for soldering & handling details.

# NOTES

- The packaging sizes of these SMD products are very small and the resin is still soft after solidification. Users are required to handle with care. Never touch the resin surface of SMD products.
- To avoid damaging the product's surface and interior device, it is recommended to choose a special nozzle to pick up the SMD products during the process of SMT production. If handling is necessary, take special care when picking up these products. The following method is necessary:





## PACKAGING

- The boxes are not water resistant and they must be kept away from water and moisture.
- The LEDs are packed in cardboard boxes after packaging in normal or anti-electrostatic bags.
- Cardboard boxes will be used to protect the LEDs from mechanical shocks during transportation.
- The reel pack is applied in SMD LED.
- Max 2000 pcs per reel.

