V Series Power & Line Voltage Select Slide Switches

Features/Benefits

- Ratings up to 10 AMPS
- Snap-in panel and PC mounting
- Actuators with screwdriver slot
- Quick connect terminals available
- RoHS compliant



Typical Applications

Appliances



Specifications

CONTACT RATING: 10.1 AMPS @ 125 V AC; 4 AMPS @ 28 V DC; 5 AMPS @ 250 V AC (UL/CSA). 2.0 (0.5) AMPS @ 250 V AC, T85 (VDE).

ELECTRICAL LIFE: 10,000 make-and-break cycles at full load. CONTACT RESISTANCE: Below 10 m Ω typ. initial

@ 2-4 V DC, 100 mA.

INSULATION RESISTANCE: $10^9 \Omega$ min.

DIELECTRIC STRENGTH: 1,000 Vrms min. @ sea level.

OPERATING TEMPERATURE: -30°C to +85°C.

NOTE: Any models supplied with Q, B or G contact material are RoHS compliant.

NOTE: Specifications and materials listed above are for switches with standard options For information on specific and custom switches, consult Customer Service Center.

Materials

HOUSING: 6/6 nylon (UL94V-2), black. TOP PLATE: 6/6 nylon (UL94V-2), black.

ACTUATOR: Glass filled polyester (UL94V-0), '01 and 02' styles, black (standard); '12, 13 and 14' styles, red (standard).

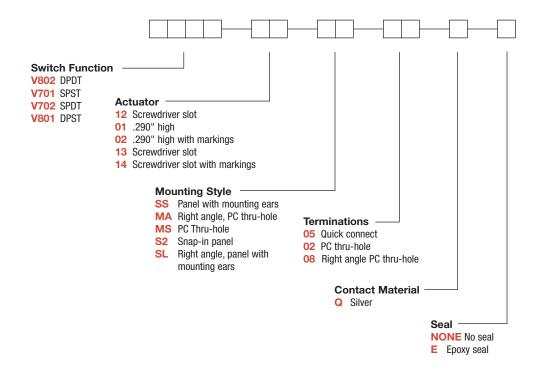
CONTACTS: Copper, silver plated. TERMINALS: Copper, silver plated.

CONTACT SPRING: Music wire or stainless steel.

TERMINAL SEAL: Epoxy.

Build-A-Switch

To order, simply select desired option from each category and place in the appropriate box. Available options are shown and described on pages I–34 through I–36. For additional options not shown in catalog, consult Customer Service Center.





Dimensions are shown: Inches (mm) Specifications and dimensions subject to change

Power & Line Voltage Select Slide Switches

SWITCH FUNCTION

ACTUATOR

NO. POLES	MODEL NO.	SWITCH FUNCTION	SCHEMATIC	AVAILABLE MOUNTING STYLES
0.0	V701	SPST	1A 1	ALL
SP	V702	SPDT	1A 1 1B	ALL

All models call with all options. Contacts make on side actuator thrown.

NO. POLES	MODEL NO.	SWITCH FUNCTION	SCHEMATIC	AVAILABLE MOUNTING STYLES
DP	V801	DPST	1A 1	ALL
DF	V802	DPDT	1A 1 1B	ALL

SCREWDRIVER SLOT WITH MARKING

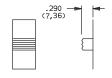
01 .290" HIGH

02 .290" HIGH WITH MARKINGS SCREWDRIVER SLOT NO MARKING

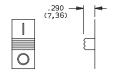
SCREWDRIVER SLOT WITH MARKINGS



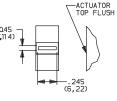
Actuator color is red with white 115V-230V markings (std.).



Actuator color is black.



markings are reversed on V702 and V802 models. Actuator color is black with white markings (std.).



Actuator color is red.



Markings are reversed on V702 and V802 models. Actuator color is red with actuator markings white markings (std.).



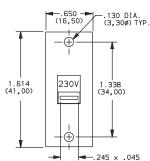
Note: Orientation of and terminals.

MOUNTING STYLE

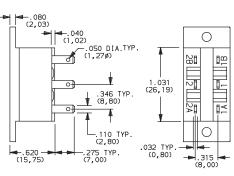
PANEL WITH MOUNTING EARS



V80212SS05Q **DPDT**



.245 x .045 (6,22) (1,14)



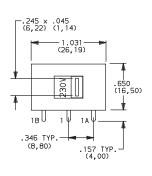
PANEL MOUNTING —.325 ↓ ^(8,26) . 410 (10, 40) -.140 DIA. (3,56ø) TYP.

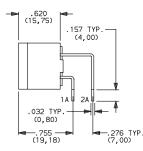
> AVAILABLE WITH: Models: All. Terminations: 02 and 05

RIGHT ANGLE, PC THRU-HOLE



V80212MA08Q Horizontal Actuation **DPDT**





(1, 27).110 TYP.

AVAILABLE WITH:

Models: All Terminations: 08

PC MOUNTING

PC mount, side actuated. For mounting information, see TERMINATIONS section, page I-36.



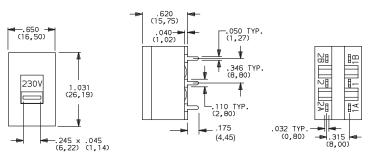
Third Angle Projection

Dimensions are shown: Inch (mm) Specifications and dimensions subject to change

V Series **Power & Line Voltage Select Slide Switches**

MOUNTING STYLE \neg

MS PC THRU-HOLE



AVAILABLE WITH:

All models with 02 terminations

PC MOUNTING

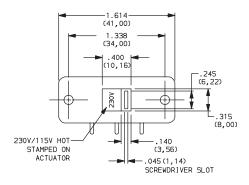
PC mount, top actuated. For mounting information, see TERMINATIONS section, page I-36.



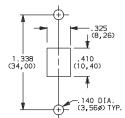
V80212MS02Q

DPDT

RIGHT ANGLE PANEL WITH MOUNTING EARS





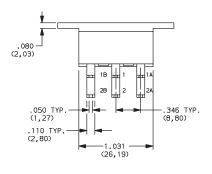


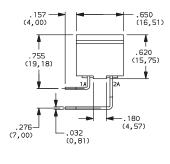
AVAILABLE WITH:

All models with 08 terminations

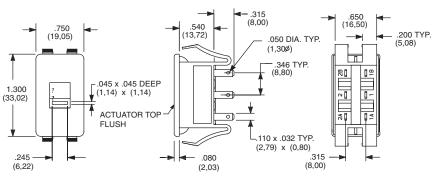


V80213SL08Q Horizontal Actuation **DPDT**

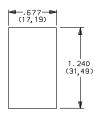




S2 SNAP-IN PANEL MOUNT



PANEL MOUNTING



Panel thickness: .020-.200 THK.

(0,50)(5,08)

AVAILABLE WITH:

All models with 02 & 05 terminations



V80212S205Q

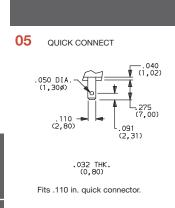
DPDT

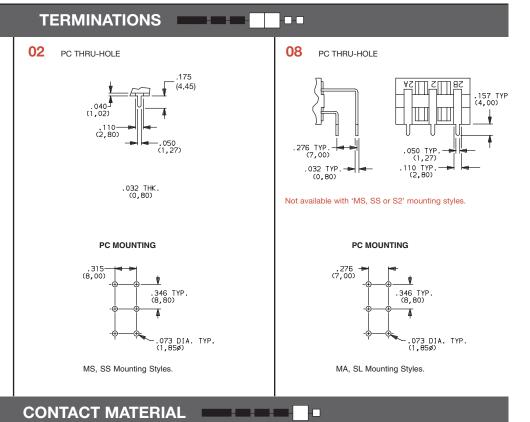


Third Angle Projection

Dimensions are shown: Inches (mm) Specifications and dimensions subject to change







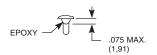
OPTION CODE	CONTACT MATERIAL	RATINGS	
Q	SILVER ¹	POWER	10.1 AMPS @ 125 V AC; 4 AMPS @ 28 V DC; 5 AMPS @ 250 V AC (UL/CSA); 2.0 (0.5) AMPS @ 250 V AC, T85 (VDE).

^{*} Note: See Technical Data section of this catalog for RoHS compliant and compatible definitions and specifications.

All models calls with all options. V70X and V80X models. calls

NOTE: Any models supplied with Q contact material are RoHS compliant.









¹ CONTACTS & TERMINALS: Copper, silver plated (standard with all termination options).