

LAURA

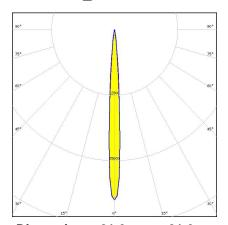
21.6 x 21.6 mm square-shaped lenses for general and wall-wash lighting compatible with up to 5050 size LED packages

LEDiL's well-established square LAURA family with symmetric and asymmetric beams. LAURA-G2 comes with a thinner holder design and is backwards compatible with previous generations. Two wall-washing beams (spot and oval) designed to be used in groups to provide uniform illumination with a typical installation distance from the wall of 10-20 cm and optimal luminaire spacing of 5-15 cm.



PRODUCTS:

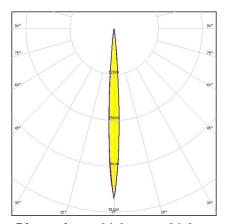
CX11352_LAURA-RS



Dimensions: 21.6 mm x 21.6 mm Height: 12.90 mm ~8° spot beam optimized for LUXEON Rebel. Assembly with

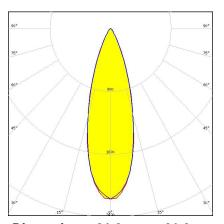
white holder.

CA11353_LAURA-RS



Dimensions: 21.6 mm x 21.6 mm Height: 13.10 mm ~8° spot beam optimized for CREE XP-E. Assembly with black holder

CX11354_LAURA-M



Dimensions: 21.6 mm x 21.6 mm Height: 12.90 mm ~30° medium beam optimized for LUXEON Rebel. Assembly with

white holder and installation tape.

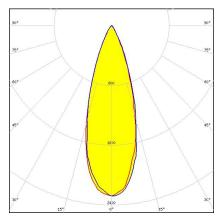
and installation tape.



PRODUCT FAMILY DATASHEET

PRODUCTS:

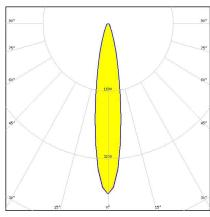
CA11355_LAURA-M



Dimensions: 21.6 mm x 21.6 mm Height: 13.10 mm

~30° medium beam optimized for CREE XP-E. Assembly with black holder and installation tape.

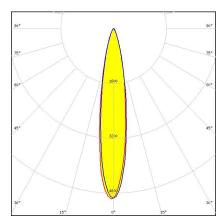
CX11359_LAURA-D



Dimensions: 21.6 mm x 21.6 mm Height: 12.90 mm

~15° diffused spot beam optimized for LUXEON Rebel. Assembly with white holder and installation tape.

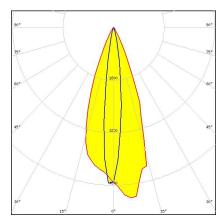
CA11360_LAURA-D



Dimensions: 21.6 mm x 21.6 mm Height: 13.10 mm

~15° diffused spot beam optimized for CREE XP-E. Assembly with black holder and installation tape.

CX11364_LAURA-O

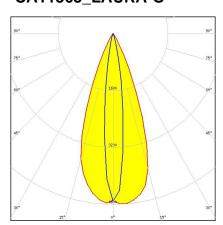


Dimensions: 21.6 mm x 21.6 mm

Height: 12.90 mm

~40° x 12° oval beam optimized for LUXEON Rebel. Assembly with white holder and installation tape.

CA11365_LAURA-O



Dimensions: 21.6 mm x 21.6 mm Height: 13.10 mm

~40° x 12° oval beam optimized for CREE XP-E. Assembly with black holder and installation tape.

CA11427_LAURA-R-W

Dimensions: 21.6 mm x 21.6 mm

Height: 12.90 mm

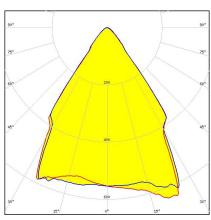
Mini reflector with ~70° wide beam optimized for Nichia 19. Assembly with white holder and installation tape.



PRODUCTS:

CX11524_LAURA-R-W

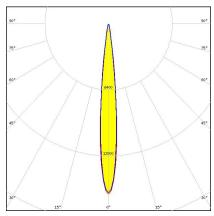
CA11525_LAURA-R-W



Dimensions: 21.6 mm x 21.6 mm Height: 13.10 mm

Mini reflector with ~70° wide beam optimized for CREE XP-E. Assembly with black holder and installation tape.

CA11643_LAURA-SS



Dimensions: 21.6 mm x 21.6 mm Height: 13.10 mm

~11° smooth spot beam optimized for CREE XP-E. Assembly with black holder and installation tape.

CX11645_LAURA-SS

Dimensions: 21.6 mm x 21.6 mm

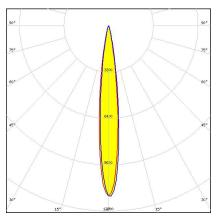
Mini reflector with ~70° wide beam

optimized for LUXEON Rebel.

Assembly with white holder and

Height: 12.90 mm

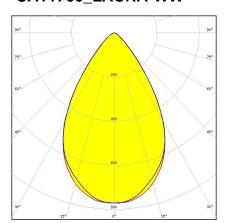
installation tape.



Dimensions: 21.6 mm x 21.6 mm Height: 12.90 mm

~11° smooth spot beam optimized for LUXEON Rebel. Assembly with white holder and installation tape.

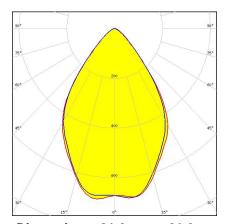
CA11766_LAURA-WW



Dimensions: 21.6 mm x 21.6 mm Height: 13.10 mm

~65° wide beam optimized for CREE XP-E. Assembly with black holder and installation tape.

CX11768_LAURA-WW



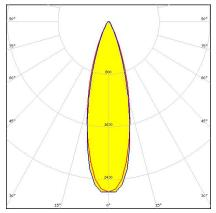
Dimensions: 21.6 mm x 21.6 mm Height: 12.90 mm

~65° wide beam optimized for LUXEON Rebel. Assembly with white holder and installation tape.



PRODUCTS:

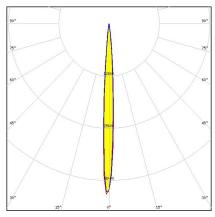
CA11837_LAURA-M-PIN



Dimensions: 21.6 mm x 21.6 mm Height: 13.10 mm

~30° medium beam optimized for CREE XP-E. Assembly with white holder, installation tape and location pins.

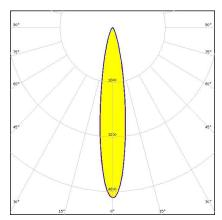
CA11959_LAURA-RS-PIN



Dimensions: 21.6 mm x 21.6 mm Height: 13.10 mm

~8° spot beam optimized for CREE XP-E. Assembly with white holder, installation tape and location pins.

CA11960_LAURA-D-PIN

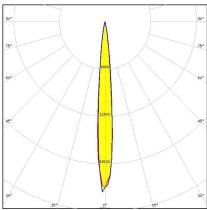


Dimensions: 21.6 mm x 21.6 mm Height: 13.10 mm

~15° diffused spot beam optimized for CREE XP-E. Assembly with white holder, installation tape and location pins.

CA11973_LAURA-O

CA11974_LAURA-RS



Dimensions: 21.6 mm x 21.6 mm

Height: 12.90 mm ~40° x 12° oval beam optimized for

~40° x 12° oval beam optimized for Nichia 19. Assembly with black holder and installation tape.

Dimensions: 21.6 mm x 21.6 mm

~8° spot beam optimized for Nichia

Height: 12.90 mm

19. Assembly with black holder and installation tape.

CA11975_LAURA-D

Dimensions: 21.6 mm x 21.6 mm Height: 12.90 mm

~15° diffused spot beam optimized for Nichia 19. Assembly with black holder and installation tape.



PRODUCTS:

CA11976_LAURA-M

CA11977_LAURA-SS

CA11978_LAURA-WW

Dimensions: 21.6 mm x 21.6 mm Height: 12.90 mm

~30° medium beam optimized for Nichia 19. Assembly with black holder and installation tape.

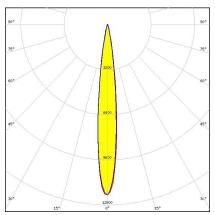
Dimensions: 21.6 mm x 21.6 mm Height: 12.90 mm

~11° smooth spot beam optimized for Nichia 19. Assembly with black holder and installation tape.

Dimensions: 21.6 mm x 21.6 mm Height: 12.90 mm

~65° wide beam optimized for Nichia 19. Assembly with black holder and installation tape.

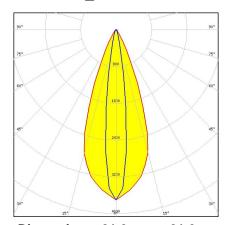
CA12011_LAURA-SS-PIN



Dimensions: 21.6 mm x 21.6 mm Height: 13.10 mm

~11° smooth spot beam optimized for CREE XP-E. Assembly with white holder, installation tape and location pins.

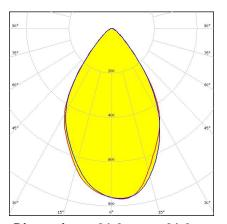
CA12012_LAURA-O-PIN



Dimensions: 21.6 mm x 21.6 mm Height: 13.10 mm

~40° x 12° oval beam optimized for CREE XP-E. Assembly with white holder, installation tape and location pins.

CA12325_LAURA-WW-PIN



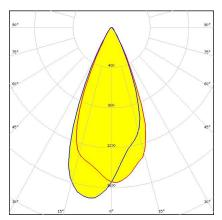
Dimensions: 21.6 mm x 21.6 mm Height: 13.10 mm

~65° wide beam optimized for CREE XP-E. Assembly with white holder, installation tape and location pins.



PRODUCTS:

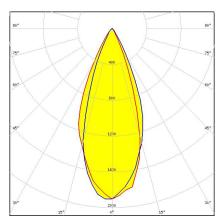
CA12344_LAURA-W-PIN



Dimensions: 21.6 mm x 21.6 mm Height: 13.10 mm

~40° wide beam optimized for CREE XP-E. Assembly with white holder, installation tape and location pins.

CX12568_LAURA-W



Dimensions: 21.6 mm x 21.6 mm Height: 12.90 mm

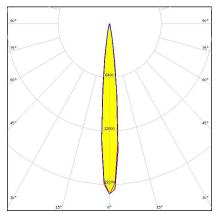
~40° wide beam optimized for LUXEON Rebel. Assembly with white holder and installation tape.

CA12570_LAURA-W

Dimensions: 21.6 mm x 21.6 mm Height: 12.90 mm

~40° wide beam optimized for Nichia 19. Assembly with black holder and installation tape.

CP12631_LAURA-RS-PG

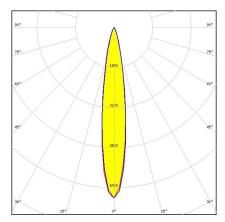


Dimensions: 21.6 mm x 21.6 mm

Height: 13.10 mm

~8° spot beam. Assembly with white holder and location pins.

CP12632_LAURA-D-PG

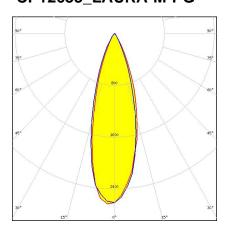


Dimensions: 21.6 mm x 21.6 mm

Height: 13.10 mm

~15° diffused spot beam. Assembly with white holder and location pins.

CP12633_LAURA-M-PG



Dimensions: 21.6 mm x 21.6 mm

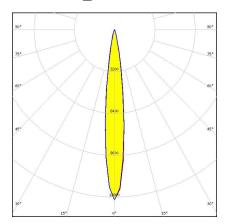
Height: 13.10 mm

~30° medium beam. Assembly with white holder and location pins.



PRODUCTS:

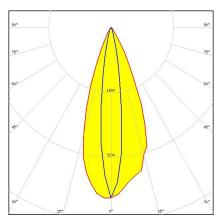
CP12634_LAURA-SS-PG



Dimensions: 21.6 mm x 21.6 mm Height: 13.10 mm

~11° smooth spot beam. Assembly with white holder and location pins.

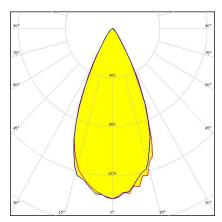
CP12635_LAURA-O-PG



Dimensions: 21.6 mm x 21.6 mm Height: 13.10 mm

~40° x 12° oval beam. Assembly with white holder and location pins.

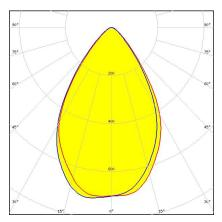
CP12636_LAURA-W-PG



Dimensions: 21.6 mm x 21.6 mm Height: 13.10 mm

~40° wide beam. Assembly with white holder and location pins.

CP12637_LAURA-WW-PG



Dimensions: 21.6 mm x 21.6 mm Height: 13.10 mm

~65° wide beam. Assembly with

~65° wide beam. Assembly with white holder and location pins.

CA12981_LAURA-R-XW

CA12982_LAURA-R-XW

Dimensions: 21.6 mm x 21.6 mm Height: 13.10 mm

Mini reflector with ~70° wide beam optimized for CREE XP-E. Assembly with black holder and installation tape.

Dimensions: 21.6 mm x 21.6 mm Height: 12.90 mm

Mini reflector with ~70° wide beam optimized for CREE XP-E. Assembly with black holder and installation tape.

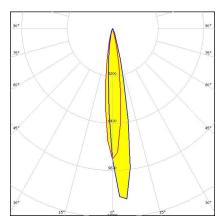


PRODUCTS:

CX12983_LAURA-R-XW

CA12984_LAURA-R-XW-PIN

CA13269_LAURA-SS-WAS



Dimensions: 21.6 mm x 21.6 mm Height: 12.90 mm

Mini reflector with ~70° wide beam optimized for LUXEON Rebel.
Assembly with white holder and installation tape.

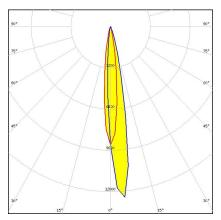
Dimensions: 21.6 mm x 21.6 mm Height: 13.10 mm

Mini reflector with ~70° wide beam optimized for CREE XP-E. Assembly with white holder, installation tape and location pins.

Dimensions: 21.6 mm x 21.6 mm Height: 13.10 mm

Asymmetric beam for wall-washing optimized for CREE XP-E. Assembly with white holder and installation tape.

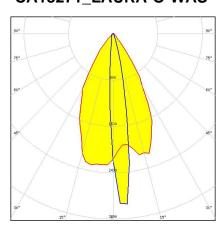
CA13270_LAURA-SS-WAS



Dimensions: 21.6 mm x 21.6 mm Height: 12.90 mm

Asymmetric beam for wall-washing optimized for LUXEON Rebel.
Assembly with white holder and installation tape.

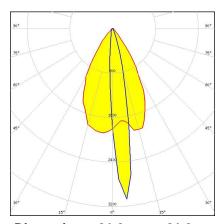
CA13271_LAURA-O-WAS



Dimensions: 21.6 mm x 21.6 mm Height: 13.10 mm

Oval beam optimized for CREE XP-E. Assembly with white holder and installation tape.

CA13272_LAURA-O-WAS



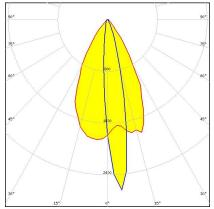
Dimensions: 21.6 mm x 21.6 mm Height: 12.90 mm

Oval beam for wall washing optimized for LUXEON Rebel. Assembly with white holder and installation tape.



PRODUCTS:

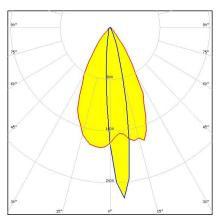
CA13307_LAURA-O-WAS-PIN



Dimensions: 21.6 mm x 21.6 mm Height: 13.10 mm

Oval beam for wall-washing optimized for CREE XP-E. Assembly with white holder, installation tape and location pins.

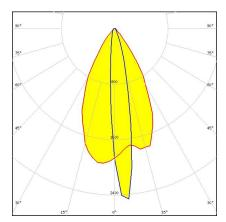
CP13308_LAURA-O-WAS-PG



Dimensions: 21.6 mm x 21.6 mm Height: 12.90 mm

Oval beam for wall-washing. Assembly with white holder and location pins.

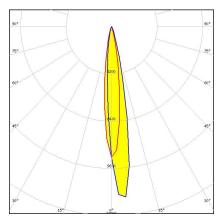
CA13309_LAURA-O-WAS



Dimensions: 21.6 mm x 21.6 mm Height: 13.10 mm

Oval beam for wall-washing optimized for Nichia 19. Assembly with white holder and installation tape.

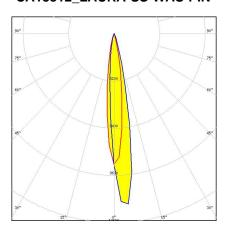
CP13311_LAURA-SS-WAS-PG



Dimensions: 21.6 mm x 21.6 mm Height: 12.90 mm

Asymmetric beam for wall-washing. Assembly with white holder and location pins.

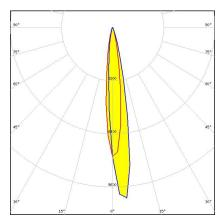
CA13312_LAURA-SS-WAS-PIN



Dimensions: 21.6 mm x 21.6 mm Height: 13.10 mm

Asymmetric beam for wall-washing optimized for CREE XP-E. Assembly with white holder, installation tape and location pins.

CA13313_LAURA-SS-WAS



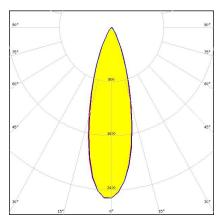
Dimensions: 21.6 mm x 21.6 mm Height: 13.10 mm

Asymmetric beam for wall-washing optimized for Nichia 19. Assembly with white holder and installation tape.



PRODUCTS:

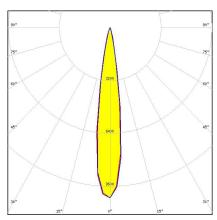
CA13627_G2-LAURA-M-P



Dimensions: 21.6 mm x 21.6 mm Height: 13.10 mm

~30° medium beam. Assembly with thinner white holder, installation tape and location pins.

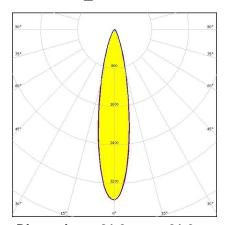
CA13628_G2-LAURA-RS-P



Dimensions: 21.6 mm x 21.6 mm Height: 13.10 mm

~8° spot beam. Assembly with thinner white holder, installation tape and location pins.

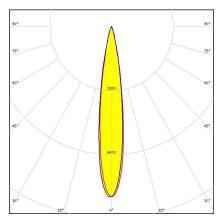
CA13629_G2-LAURA-D-P



Dimensions: 21.6 mm x 21.6 mm Height: 13.10 mm

~13° diffused spot beam. Assembly with thinner white holder, installation tape and location pins.

CA13630_G2-LAURA-SS-P

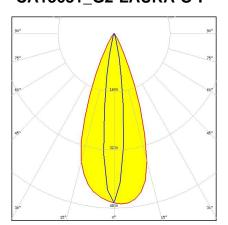


Dimensions: 21.6 mm x 21.6 mm

Height: 13.10 mm

~11° smooth spot beam. Assembly with thinner white holder, installation tape and location pins.

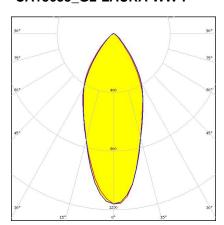
CA13631_G2-LAURA-O-P



Dimensions: 21.6 mm x 21.6 mm Height: 13.10 mm

~40° x 13° oval beam. Assembly with thinner white holder, installation tape and location pins.

CA13633_G2-LAURA-WW-P



Dimensions: 21.6 mm x 21.6 mm

Height: 13.10 mm

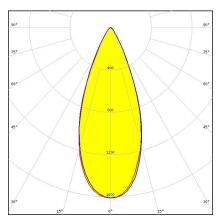
~65° wide beam. Assembly with thinner white holder, installation tape and location pins.



PRODUCT FAMILY DATASHEET

PRODUCTS:

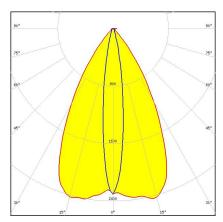
CA13634_G2-LAURA-W-P



Dimensions: 21.6 mm x 21.6 mm Height: 13.10 mm

~45° wide beam. Assembly with thinner white holder, installation tape and location pins.

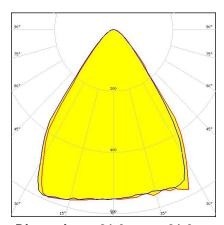
CA13635_LAURA-O-90-PIN



Dimensions: 21.6 mm x 21.6 mm Height: 13.10 mm

~13° x 40° oval beam optimized for CREE XP-E. Assembly with thinner white holder, installation tape and location pins. Variant with beam direction rotated 90°.

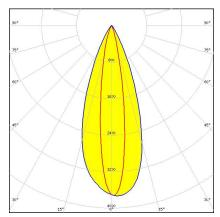
CA13636_G2-LAURA-R-XW-P



Dimensions: 21.6 mm x 21.6 mm Height: 13.10 mm

Mini reflector with ~72° wide beam. Assembly with thinner white holder, installation tape and location pins.

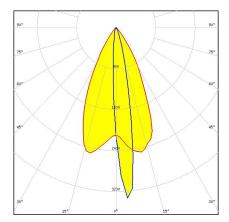
CA13637_G2-LAURA-O90-P



Dimensions: 21.6 mm x 21.6 mm Height: 13.10 mm

~15° x 40° oval beam. Assembly with thinner white holder, installation tape and location pins. Variant with beam direction rotated 90°.

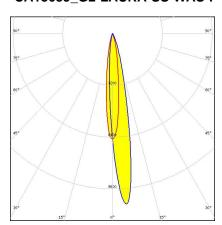
CA13638_G2-LAURA-O-WAS-P



Dimensions: 21.6 mm x 21.6 mm Height: 13.10 mm

Asymmetric oval beam for wall-washing. Assembly with thinner white holder, installation tape and location pins.

CA13639_G2-LAURA-SS-WAS-P



Dimensions: 21.6 mm x 21.6 mm Height: 13.10 mm

Asymmetric beam for wall-washing.

Assembly with thinner white holder, installation tape and location pins.



GENERAL INFORMATION:

NOTE: The typical beam angle will be changed by different color, chip size and chip position tolerance. The typical total beam angle is the full angle measured where the luminous intensity is half of the peak value.

MATERIALS:

As part of our continuous research and improvement processes, and to ensure the best possible quality and availability of our products, LEDiL reserves the right to change material grades without notice.

PRODUCT DATA USER AGREEMENT AND DISCLAIMER:

The measured data in the provided downloadable LEDiL Product Datasheets and Mechanical 2D-Drawings is rounded and provided as reference for planning. LEDiL Oy's optical specifications have been verified by conducting performance testing of the products in accordance with the company's quality system. The reported data are averaged results of multiple measurements with typical variation. LEDiL Oy reserves the right to without prior notification make changes and improvements to its products.

LEDiL Oy assumes neither warranty, nor guarantee nor any other liability of any kind for the contents and correctness of the provided data. The provided data has been generated with highest diligence but the provided data may in reality not represent the complete possible variation range of all intrinsic parameters. Therefore, in certain cases a deviation from the provided data could occur.

LEDiL Oy reserves the right to undertake technical changes of its products without further notification which could lead to changes in the provided data. LEDiL Oy assumes no liability of any kind for the possible deviation from any provided data or any other damage resulting from the usage of the provided data.

The user agrees to this disclaimer and user agreement with the download or usage of the provided files.

LEDIL Oy

Joensuunkatu 13 FI-24240 SALO Finland

LEDiL Inc.

228 West Page Street Suite D Sycamore IL 60178 USA

Local sales and technical support

www.ledil.com/ where_to_buy

Shipping locations

Salo, Finland Hong Kong, China

Distribution Partners

www.ledil.com/ where_to_buy