

PRODUCT FAMILY DATASHEET STRADELLA

STRADELLA

Dense lens arrays for street and industrial lighting and up to 3535 size LEDs

STRADELLA is a cost-efficient product family of single lenses and dense lens arrays for street, area and industrial lighting. Bigger lens arrays come with an integrated silicone gasket for dusty and dump environments with up to IP67 ingress protection. Offering a huge amount of light from a relatively small area they are an ideal option for up to 3535 size midand high-power LEDs and CSP LEDs.

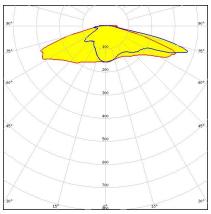
STRADELLA

14 x 14 mm single lenses



PRODUCTS:

C15917_STRADELLA-T4-B

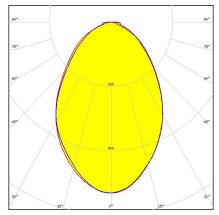


Dimensions: 13.9 mm x 13.9 mm Height: 5.20 mm

beam for wide area lighting like car parks

Wide IESNA Type IV forward-throw

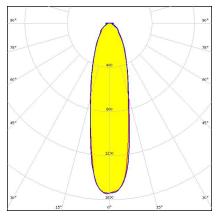
C15247_STRADELLA-HB-W



Dimensions: 13.9 mm x 13.9 mm Height: 7.12 mm

~90° wide beam for industrial applications

C15245_STRADELLA-HB-S



Dimensions: 13.9 mm x 13.9 mm

Height: 7.50 mm

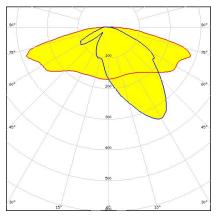
~25° spot beam for industrial applications



PRODUCT FAMILY DATASHEET STRADELLA

PRODUCTS:

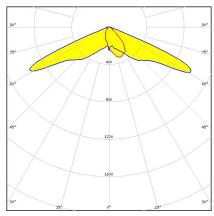
C14501_STRADELLA-T3



Dimensions: 13.9 mm x 13.9 mm Height: 4.96 mm

IESNA Type III (medium) beam for roads that are equal to or wider than mounting height

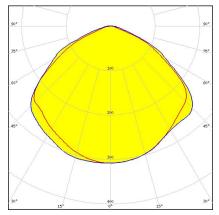
C16006_STRADELLA-T1-A



Dimensions: 13.9 mm x 13.9 mm Height: 5.32 mm

Asymmetric IESNA Type I (short) beam designed for tilted poles. Suitable for Indian EESL specification.

C15437_STRADELLA-CY

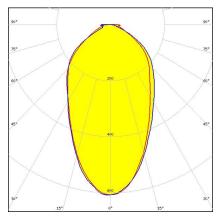


Dimensions: 13.9 mm x 13.9 mm

Height: 4.73 mm

Beam for canopy lighting with batwing light distribution. Suitable for symmetrical tunnel lighting.

C15246_STRADELLA-HB-M

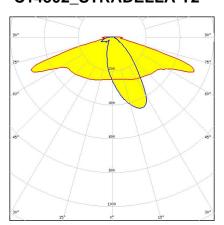


Dimensions: 13.9 mm x 13.9 mm

Height: 5.68 mm

~60° medium beam for industrial applications

C14502_STRADELLA-T2



Dimensions: 13.9 mm x 13.9 mm

Height: 4.96 mm

IESNA Type II (medium) beam applicable for European P-class standard pedestrian lighting and M-class roads



PRODUCT FAMILY DATASHEET STRADELLA

GENERAL INFORMATION:

NOTE: The typical beam angle will be changed by different color, chip size and chip position tolerance. The typical total beam angle is the full angle measured where the luminous intensity is half of the peak value.

MATERIALS:

As part of our continuous research and improvement processes, and to ensure the best possible quality and availability of our products, LEDiL reserves the right to change material grades without notice.

PRODUCT DATA USER AGREEMENT AND DISCLAIMER:

The measured data in the provided downloadable LEDiL Product Datasheets and Mechanical 2D-Drawings is rounded and provided as reference for planning. LEDiL Oy's optical specifications have been verified by conducting performance testing of the products in accordance with the company's quality system. The reported data are averaged results of multiple measurements with typical variation. LEDiL Oy reserves the right to without prior notification make changes and improvements to its products.

LEDiL Oy assumes neither warranty, nor guarantee nor any other liability of any kind for the contents and correctness of the provided data. The provided data has been generated with highest diligence but the provided data may in reality not represent the complete possible variation range of all intrinsic parameters. Therefore, in certain cases a deviation from the provided data could occur.

LEDiL Oy reserves the right to undertake technical changes of its products without further notification which could lead to changes in the provided data. LEDiL Oy assumes no liability of any kind for the possible deviation from any provided data or any other damage resulting from the usage of the provided data.

The user agrees to this disclaimer and user agreement with the download or usage of the provided files.

LEDIL Oy

Joensuunkatu 13 FI-24240 SALO Finland

LEDiL Inc.

228 West Page Street Suite D Sycamore IL 60178 USA

Local sales and technical support

www.ledil.com/ where_to_buy

Shipping locations

Salo, Finland Hong Kong, China

Distribution Partners

www.ledil.com/ where_to_buy